

### Guidance for the download and creation of the KGP, KMH, and MK XXI Terrain Database using Bendix King Wingman Services

#### **Legal Notice**

#### **Export Control**

This document contains technical data and is subject to U.S. export regulations. These commodities, technology, or software were exported from the United States in accordance with the export administration regulations. Diversion contrary to U.S. law is prohibited.

ECCN: 7E994.

#### **Proprietary Information**

#### Honeywell - Confidential

THIS COPYRIGHTED WORK AND ALL INFORMATION ARE THE PROPERTY OF HONEYWELL INTERNATIONAL INC., CONTAIN TRADE SECRETS AND MAY NOT, IN WHOLE OR IN PART, BE USED, DUPLICATED, OR DISCLOSED FOR ANY PURPOSE WITHOUT PRIOR WRITTEN PERMISSION OF HONEYWELL INTERNATIONAL INC. ALL RIGHTS RESERVED.

#### **Honeywell Materials License Agreement**

The documents and information contained herein ("the Materials") are the proprietary data of Honeywell International Inc. These Materials are provided for the exclusive use of Honeywell Service Centers; Honeywell-authorized repair facilities; operators of Honeywell aerospace products subject to an applicable product support agreement, their wholly owned-subsidiaries or a formally designated third party service provider; and direct recipients of Materials from Honeywell's Aerospace Technical Publication Distribution. The terms and conditions of this License Agreement govern your use of these Materials, except to the extent that any terms and conditions of another applicable agreement with Honeywell regarding the operation, maintenance, or repair of Honeywell aerospace products conflict with the terms and conditions of this License Agreement, in which case the terms and conditions of the other agreement will govern. However, this License Agreement will govern in the event of a conflict between its terms and conditions and those of a purchase order or acknowledgement.

- 1. License Grant If you are a party to an applicable product support agreement, a Honeywell Service Center agreement, or an authorized repair facility agreement, Honeywell hereby grants you a limited, non-exclusive license to use these Materials to operate, maintain, or repair Honeywell aerospace products only in accordance with that agreement. If you are a direct recipient of these Materials from Honeywell's Aerospace Technical Publication Distribution and are not a party to an agreement related to the operation, maintenance or repair of Honeywell aerospace products, Honeywell hereby grants you a limited, non-exclusive license to use these Materials to maintain or repair the subject Honeywell aerospace products only at the facility to which these Materials have been shipped ("the Licensed Facility"). Transfer of the Materials to another facility owned by you is permitted only if the original Licensed Facility retains no copies of the Materials and you provide prior written notice to Honeywell.
- 2. Rights In Materials Honeywell retains all rights in these Materials and in any copies thereof that are not expressly granted to you, including all rights in patents, copyrights, trademarks, and trade secrets. No license to use any Honeywell trademarks or patents is granted under this License Agreement.



- 3. Confidentiality You acknowledge that these Materials contain information that is confidential and proprietary to Honeywell. You agree to take all reasonable efforts to maintain the confidentiality of these Materials.
- 4. Assignment And Transfer This License Agreement may be assigned to a formally designated service designee or transferred to a subsequent owner or operator of an aircraft containing the subject Honeywell aerospace products. However, the recipient of any such assignment or transfer must assume all of your obligations under this License Agreement. No assignment or transfer shall relieve any party of any obligation that such party then has hereunder.
- 5. Copies of Materials Unless you have the express written permission of Honeywell, you may not make or permit making of copies of the Materials. Notwithstanding the foregoing, you may make copies of only portions of the Material for your internal use. You agree to return the Materials and any copies thereof to Honeywell upon the request of Honeywell.
- 6. Term This License Agreement is effective until terminated as set forth herein. This License Agreement will terminate immediately, without notice from Honeywell, if you fail to comply with any provision of this License Agreement or will terminate simultaneously with the termination or expiration of your applicable product support agreement, authorized repair facility agreement, or your formal designation as a third party service provider. Upon termination of this License Agreement, you will return these Materials to Honeywell without retaining any copies and will have one of your authorized officers certify that all Materials have been returned with no copies retained.
- 7. Remedies Honeywell reserves the right to pursue all available remedies and damages resulting from a breach of this License Agreement.
- 8. Limitation of Liability Honeywell does not make any representation regarding the use or sufficiency of the Materials. THERE ARE NO OTHER WARRANTIES, WHETHER WRITTEN OR ORAL, EXPRESS, IMPLIED OR STATUTORY, INCLUDING, BUT NOT LIMITED TO, (i) WARRANTIES ARISING FROM COURSE OF PERFORMANCE, DEALING, USAGE, OR TRADE, WHICH ARE HEREBY EXPRESSLY DISCLAIMED, OR (ii) WARRANTIES AGAINST INFRINGEMENT OF INTELLECTUAL PROPERTY RIGHTS OF THIRD PARTIES, EVEN IF HONEYWELL HAS BEEN ADVISED OF ANY SUCH INFRINGEMENT. IN NO EVENT WILL HONEYWELL BE LIABLE FOR ANY INCIDENTAL DAMAGES, CONSEQUENTIAL DAMAGES, SPECIAL DAMAGES, INDIRECT DAMAGES, LOSS OF PROFITS, LOSS OF REVENUES, OR LOSS OF USE,

EVEN IF INFORMED OF THE POSSIBILITY OF SUCH DAMAGES. TO THE EXTENT PERMITTED BY APPLICABLE LAW, THESE LIMITATIONS AND EXCLUSIONS WILL APPLY REGARDLESS OF WHETHER LIABILITY ARISES FROM BREACH OF CONTRACT, WARRANTY, TORT (INCLUDING BUT NOT LIMITED TO NEGLIGENCE), BY OPERATION OF LAW, OR OTHERWISE.

9. Controlling Law - This License shall be governed and construed in accordance with the laws of the State of New York without regard to the conflicts of law's provisions thereof. This license sets forth the entire agreement between you and Honeywell and may only be modified by a writing duly executed by the duly authorized representatives of the parties.



### **Copyright - Notice**

Copyright 2021 Honeywell International Inc. All rights reserved.

Honeywell is a registered trademark of Honeywell International Inc.

All other marks are owned by their respective companies.



**Table 1: Revision History** 

Revision Number	Brief Description of Revision	Revision Date
-	Initial Release	22 Oct 2021



#### 1. Effectivity -

October 22, 2021

#### 2. Reason -

Provide guidance to customers for the download and creation of the KGP, KMH, or MK XXI Terrain Database (TDB) using the Honeywell database distribution website and a compact flash reader connected to a computer.

#### 3. Instructions -

#### I. Create Subscription Account

a. Contact DSA at dsa@honeywell.com



#### II. Download Terrain Databases

1. Visit the Wingman website at <a href="https://wingmanservices.bendixking.com/">https://wingmanservices.bendixking.com/</a>



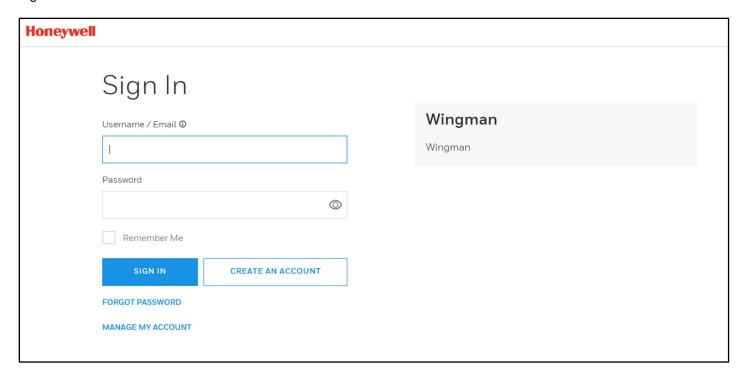


#### 2. Click Login



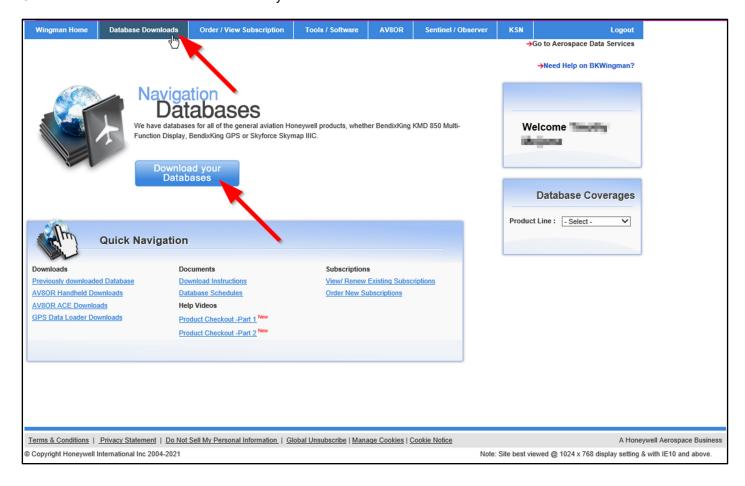


#### 3. Sign In



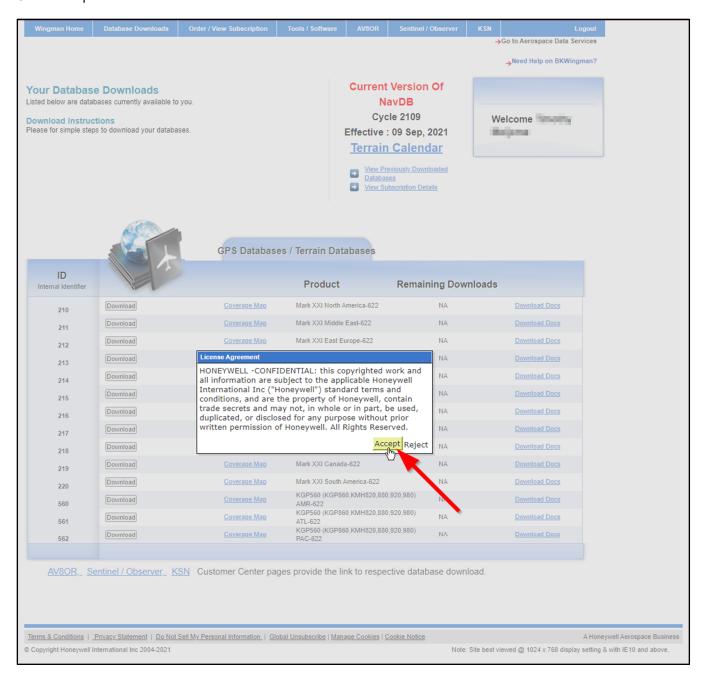


4. Click "Database Downloads" or "Download your Databases"



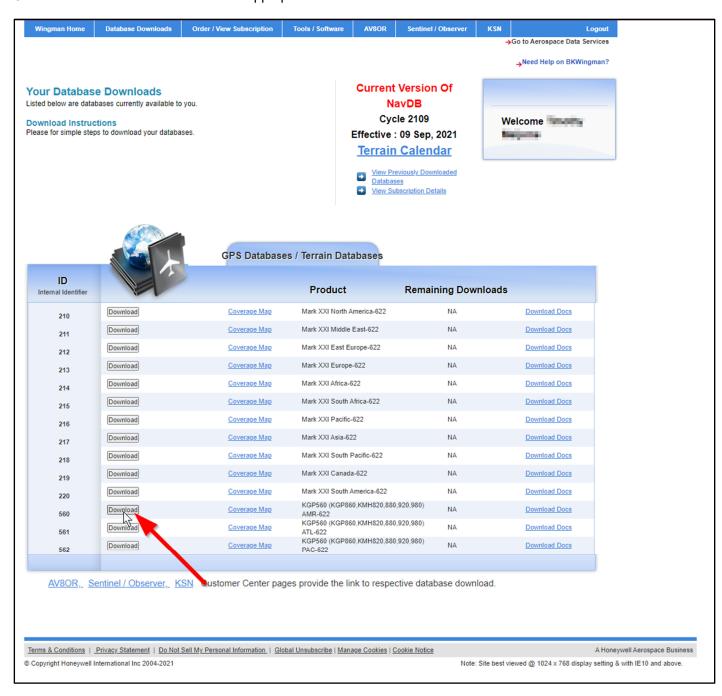


#### 5. Click "Accept"



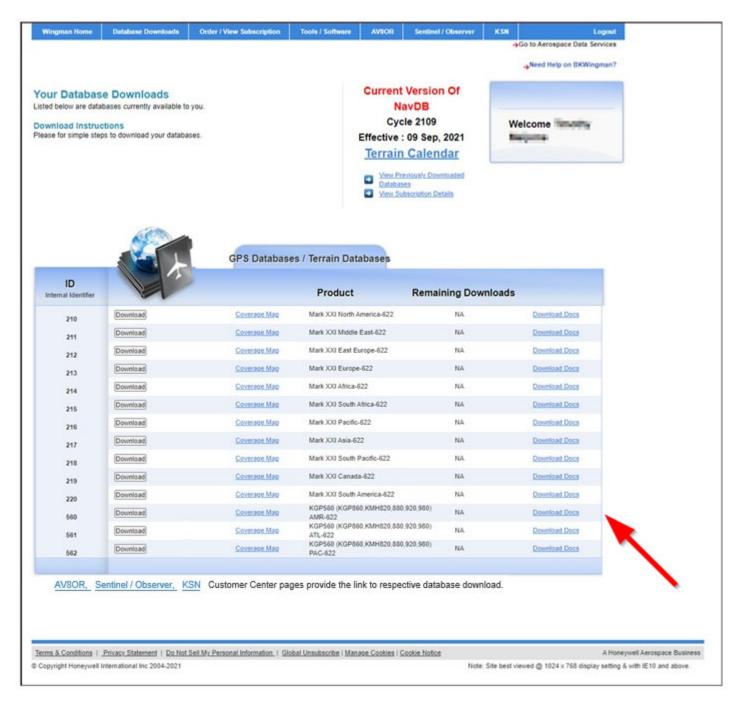


6. Click the "Download" button next to the appropriate Product





7. To download the new label and/or the Certificate of Conformance (C\_of\_C), click the "Download Docs" button to the right of the appropriate product



8. Save the file to a folder on your local computer



#### III. Prepare Removable Media

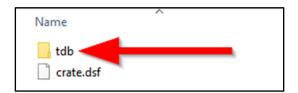
Note: Must be done on Windows 7 or prior windows version.

- 1. Insert Compact Flash Card into the compact flash card reader/writer
  - a. The commercially available Kingston Technology USB 3.0 High-Speed Media Reader Part # FCR-HS4 is recommended but not required
  - b. Reuse the previous Compact Flash Card when able
- 2. Format the Compact Flash Card using the "full format" option (do not use the "quick format" option)
  - a. FAT file system / unit allocation size "Default"
  - b. See below for reference



#### IV. Copy Terrain Database onto Compact Flash Card

- 1. Unzip the recently downloaded Database file
- 2. Copy the "TDB" folder and all its contents onto the Compact Flash Card



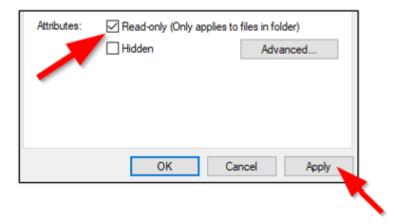


3. Verify that the Removable Media has the exact folder structure as shown below Note: Failure to have the "tdb" folder with all its contents will prevent the TAWS unit from loading



- 4. Verify the total number of files and the CRC/SHA values match from source to the Compact Flash Card
- 5. On the Compact Flash Card, right click the "tdb" folder and ensure the 'Read Only' checkbox is selected then select Apply.

NOTE: The Read-only box must be checked; solid fill (blue or black) is not sufficient when first creating the card.



- 6. Eject the Compact Flash Card from the compact flash card reader/writer
- 7. Load the Compact Flash Card onto the TAWS unit by following the specific unit loading instructions ensuring that an invalid database message or equivalent is not observed. *Please wait at least 10 minutes for unit to initialize*.

Account Services: NavDB Production:

Phone: (602) 436-6737, Option 2, 3

For the latest Notice To Airman (NOTAM's) regarding your NavDB service, please visit: https://ads.honeywell.com, Flight Info, Alert/Notices.

For 24-Hour/7-Day technical support, please contact the Technical Operations Center at 1-855-808-6500 (U.S. and Canada) or 1-602-365-6500 (Int'l), use Option 1, or E-mail <a href="mailto:AeroTechSupport@Honeywell.com">AeroTechSupport@Honeywell.com</a>.